

TABLE OF CONTENTS

LOW EAVE (SIMPLE TRIM)

FB2010-NBS - SMIPLE EAVE DETAIL w WALL PANELS

FB2050-NBS - LOW EAVE DETAIL w WALL SYSTEM BY OTHERS

FB2610-NBS - LOW EAVE SIMPLE FLASH DETAIL w INSULATED WALL PANELS

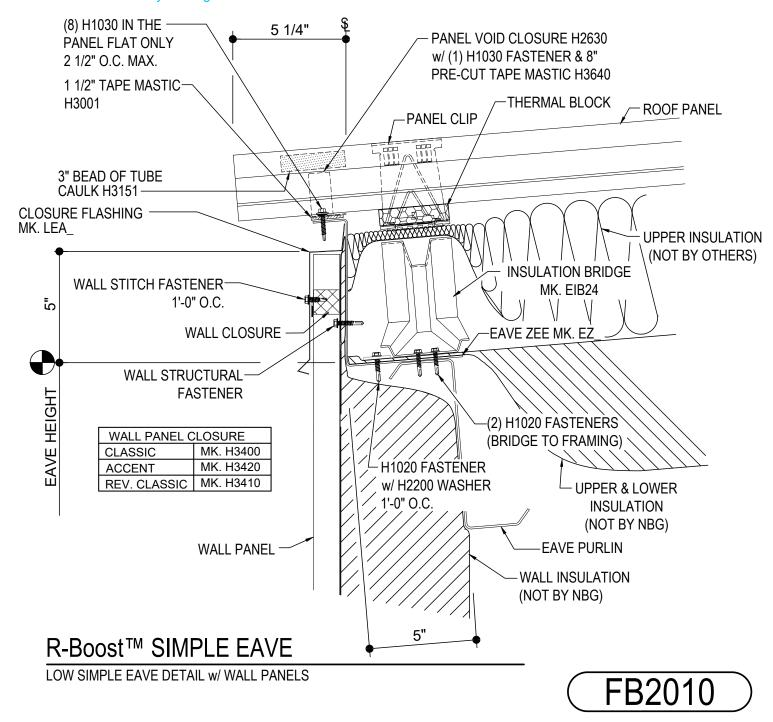


LOW EAVE (SIMPLE) DETAILS

R-Boost™ ELEVATED INSULATION SYSTEM

FB2010 - SIMPLE EAVE DETAIL w/ WALL PANELS

Download the DWG file by clicking here.



Issued : 02.12.21 (MR2021.003) CERTIFIED ERECTION DETAILS Detail Size (W x H) : 1 x 1

Issued By: DLM

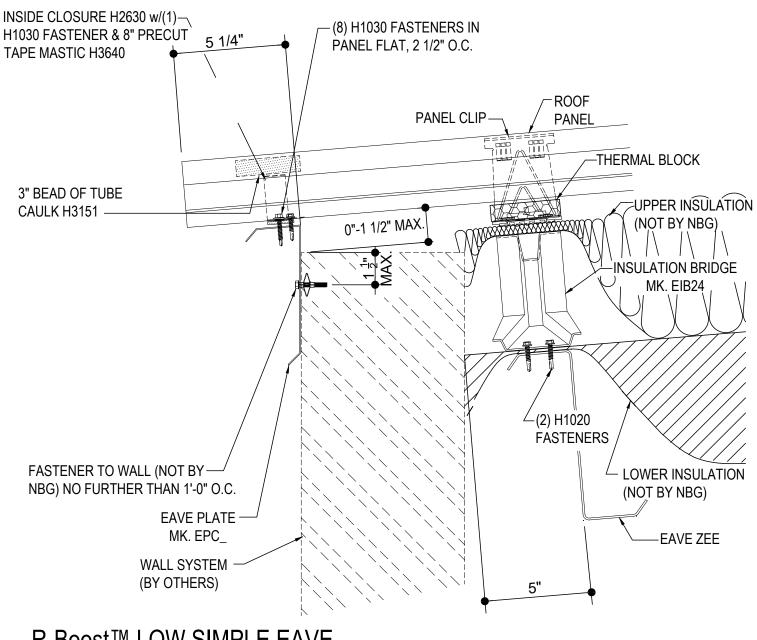


LOW EAVE (SIMPLE) DETAILS

R-Boost™ ELEVATED INSULATION SYSTEM

FB2050 - LOW EAVE DETAIL w/ WALL SYSTEM BY OTHERS

Download the DWG file by clicking here.



R-Boost™ LOW SIMPLE EAVE

LOW SIMPLE EAVE DETAIL W/ WALL OPEN FOR WALL SYSTEM BY OTHERS

FB2050

: 02.12.21 (MR2021.003) **CERTIFIED ERECTION DETAILS** Detail Size (W x H): 1 x 1 Issued

Issued By: DLM

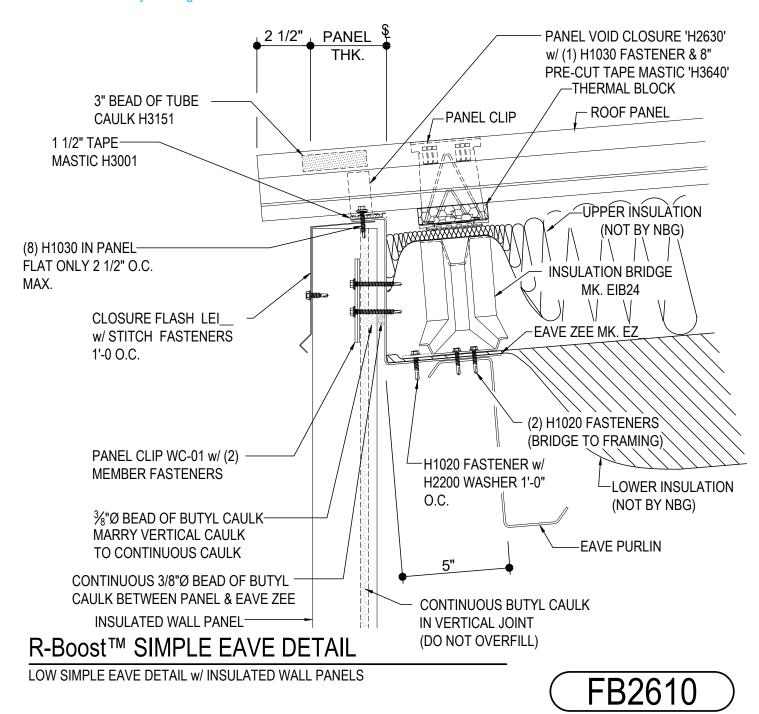


LOW EAVE (SIMPLE) DETAILS

R-Boost™ ELEVATED INSULATION SYSTEM

FB2610 - LOW EAVE SIMPLE FLASH DETAIL w/INSULATED WALL PANELS

Download the DWG file by clicking here.



Issued : 02.12.21 (MR2021.003) CERTIFIED ERECTION DETAILS Detail Size (W x H) : 1 x 1

Issued By: DLM